

# **VIDid It!** Check each activity as you complete it.

Read All About It
Butterflies and Grasshoppers 8
Tell What You KnowButterfly Life Cycle9
<b>Tell What You Know</b> Butterfly or Grasshopper? 10
Match Color Match 11
<b>Solve</b> Grasshopper Puzzle12–13
Identify So Many Butterflies! 15
Apply Colorful Butterfly 16


Analyze Butterfly Twins 17
<b>Solve</b> Hungry Caterpillar 18
Analyze Match-up 19
Show In the Garden 20
Apply Pretty Patterns 21
Compare Which Has More? 22
<b>Create</b> Nibble, Nibble, Caterpillar 23

### Be on the Lookout!

How many different butterflies are shown on pages 11–19? Count them and write the number here: \_\_\_\_\_




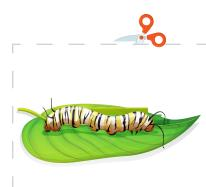
Read about the life cycle of a butterfly and grasshopper.





#### Butterfly Life Cycle Cut. Put the pictures in order.









I see a little egg on a leaf.

A caterpillar hatches out.

One day, the caterpillar makes a chrysalis.

A butterfly comes out.

Soon, the butterfly flies away.



# Butterfly or Grasshopper?

Circle the insect that you like better. Tell someone why you like it.



Match

# Color Match

Draw a line to match.













orange

### purple

yellow

red

green


brown

Solve

# Grasshopper Puzzle

Cut out the puzzle on page 13. Glue the pieces inside the frame.

glue	glue	glue
glue	glue	glue



Trace the letters.

